

# TEACHERS SUPPORT TEACHERS

The development of this learning material in Teachers Support Teachers program is a collaboration between Quran and Islamic teachers with Alif Iqra to demonstrate the quality and creativity of teachers in creating learning materials.

Teachers Support Teachers is a learning material sharing program which can be accessed on the Alif Iqra website for all Quran and Islamic teachers. All materials created have gone through mentoring and selecting by the Alif Iqra academic team.

Alif Iqra is a Quran learning platform which provides certified Quran teachers for children to adults in 17 cities throughout Indonesia.



# TEACHERS SUPPORT TEACHERS

Please do not share this material on any document sharing sites or emails, or claim it as a private file on any website, blog, or platform on the internet. If someone asks you about this material just tell him about **Teachers Support Teachers** program on Alif Iqra's website (alifiqra.id/tst/), where this file can be found, instead of directly sharing this file in PDF format.

If you find it helpful or like this material, please share your learning activities using this material on social media and tag ealifiqra on Instagram or visit the Alif Iqra website at alifiqra.id so that the materials in Teachers Support Teachers can be more useful for many people.

If you have any questions or suggestions for the development of the Teachers Support Teachers program and materials, please contact us at email academic.alifiqra@gmail.com





## How to Perform Wudhu?





### **Wudhu Steps**




Wash your hands
while saying i intend
to do the sunnah's of wudhu



Rinse your mouth



Rinse your nose



Wash your face while saying
I intend to do fard of
wudhu



5. Wash your arms



Wipe your head




Wipe your ears




8. Wash your feet




#### Cut out the pictures, paste them in the correct wudhu steps order!




Wash your hands
while saying i intend
to do the sunnah's of wudhu



Rinse your mouth




Rinse your nose



Wash your face while saying
I intend to do fard of
wudhu














### Cut out the pictures, paste them in the correct wudhu steps order!




5. Wash your arms



Wipe your head



Wipe your ears



Wash your feet



